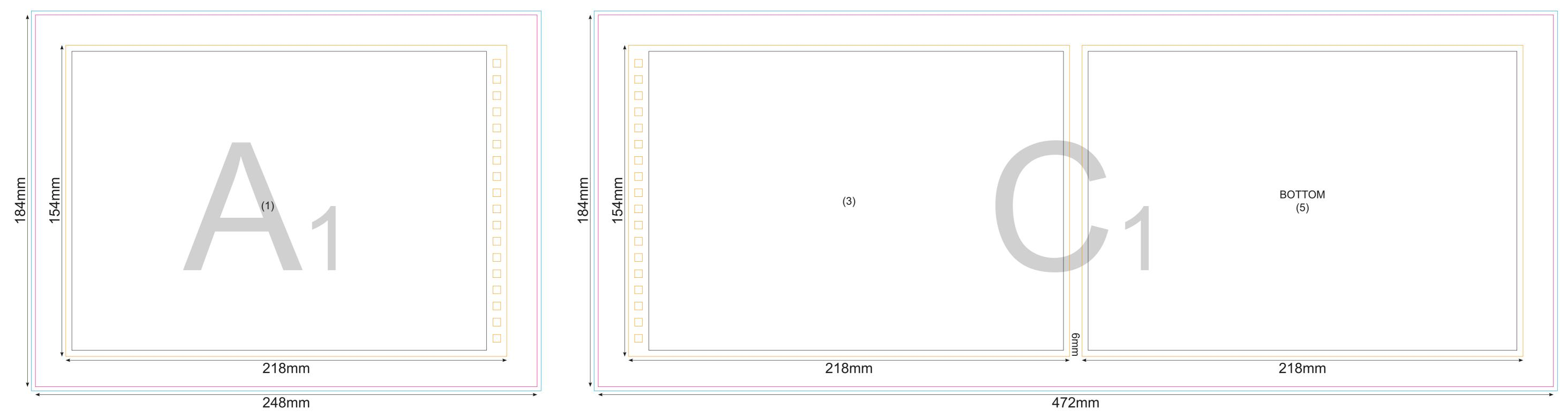
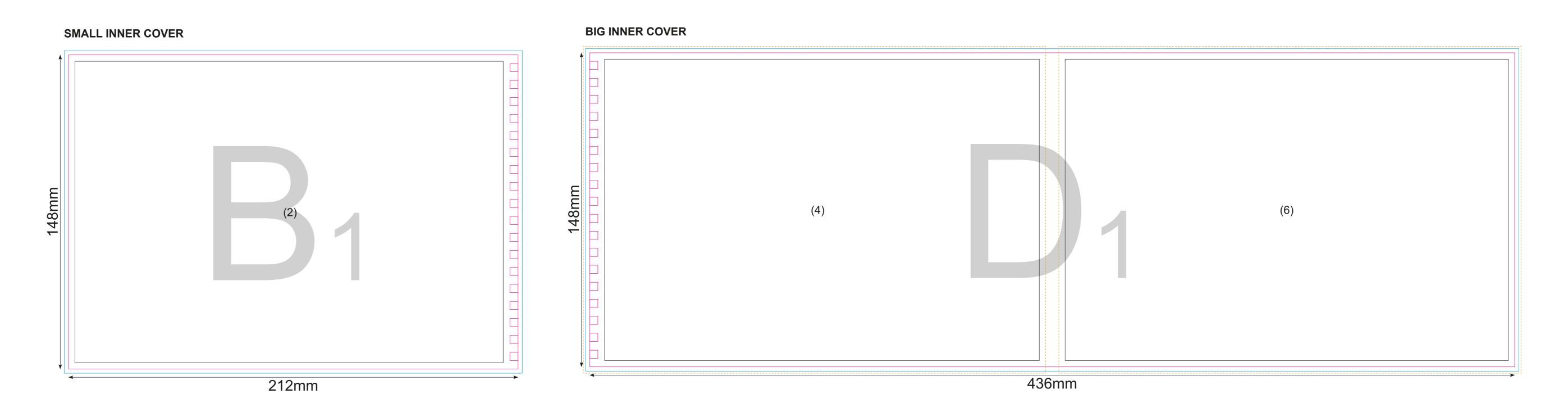

HARDBACK CALENDAR CATALOGUE NUMBER : PM211 GRAPHIC TEMPLATE PM211-148-210-12-0000100000-1

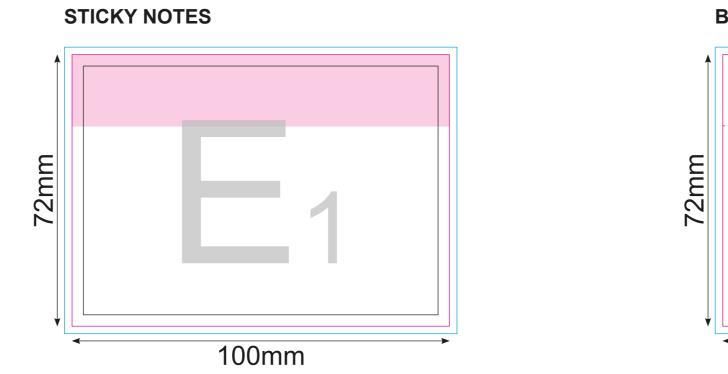
OUTER COVER



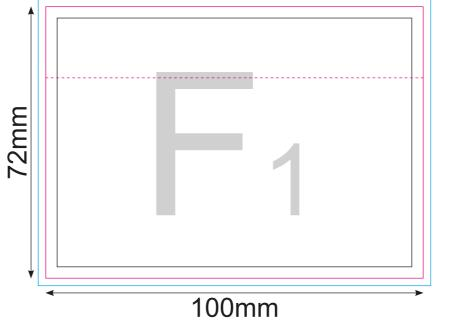


SKETCH OF COMPONENT PLACEMENT





BOTTOM SHEET



Important:

Please use this page as preview/position guide. Please do NOT place your materials on this page. Please use next pages (3-31) for print ready files ONLY:
 page 3 - outer cover (A1 & C1) page 4 - small inner cover (B1) page 5 - big inner cover (D1) page 6 - sticky notes (E1) page 7 - bottom sheet (F1) page 8-19 - calendar sheets - front (G1.1-G1.12) page 20-31 - calendar sheets - back (G2.1-G2.12)

Key:

- —Finished component size
- -Bleed area. In case of bleed imprint, please extend it until blue line
- —Safe print area. Keep all important text and graphics within this area


|

—Solid board

----Edge of solid board




























Important:

Please use this page as preview/position guide. Please do NOT place your materials on this page. Please use next pages (3-31) for print ready files ONLY:

- page 3 - outer cover (A1 & C1)

- page 4 small inner cover (B1)
- page 5 big inner cover (D1) - page 6 - sticky notes (E1)
- page 7 bottom sheet (F1)
- page 8-19 calendar sheets front (G1.1-G1.12) page 20-31 calendar sheets back (G2.1-G2.12)

Key:

- -Finished component size
- -Bleed area. In case of bleed imprint, please extend it until blue line
- —Safe print area. Keep all important text and graphics within this area -Solid board
- ----Edge of solid board

